

2016-2019
Languages at the heart of learning





Developing language awareness in subject classes



The practical resources on the website help subject teachers to identify the linguistic needs of their learners and provide tailored support. The proposed procedures and language supportive teaching materials enable teachers to reflect on language-sensitive approaches which learners can draw on and apply when learning new subject content. In this context, teachers can explore how to support their students in writing, speaking, and reading tasks, how to create teaching materials, and in what ways to draw on students' first language in their teaching.

Team

Marita Härmälä, Susan Ballinger, Artashes Barkhanajyan, Jérôme Béliard, Eli Moe

Resources



Tools and materials for teachers to identify their learners' language needs in subject learning



Scaffolding techniques for subject teachers



Language supportive teaching materials and lesson plans for 12/13-year-old learners in different subjects, such as mathematics, history and science

The resources are for

teachers and teacher educators



Take a closer look

The materials on the website are organized in three steps, which are closely linked to one another. Each step offers definitions of concepts, practical tools and resources as well assistance on putting them into practice.

Discover the tools

Step 1: Planning

...helps teachers to become more aware of the differences between everyday language and the language used in school. The tools presented highlight the importance of language in subject learning and are available in Armenian, English, Finnish, French and Norwegian.

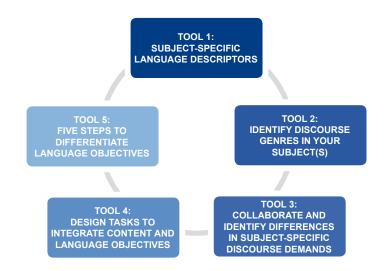
Step 2: Teaching

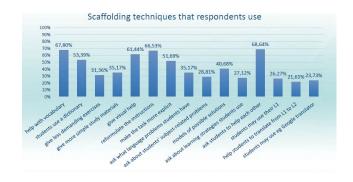
... presents a series of examples on practical procedures to help identify students' language needs in the specific subject(s). It also provides a list of different scaffolding techniques, such as, how to support students in writing, speaking, and reading tasks, how to create teaching materials, and in what ways teachers can draw on students' first language in their teaching.

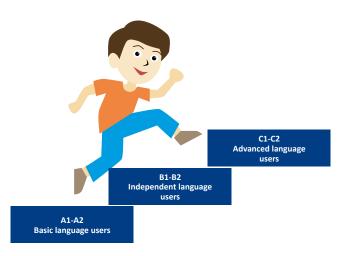
Step 3: Learning

...enables teachers and students to reflect on their own learning and teaching through the use of a self-evaluation grid provided is based on the European Language Portfolio (ELP). This section also provides a series of case studies from teachers in different countries, focusing on a variety of different subjects

The ECML publication Language skills for successful subject learning www.ecml.at/languagedescriptors serves as an important resource in this.











The European Centre for Modern Languages (ECML) is a Council of Europe institution promoting excellence in language education in its member states.